This article was downloaded by: On: *25 January 2011* Access details: *Access Details: Free Access* Publisher *Taylor & Francis* Informa Ltd Registered in England and Wales Registered Number: 1072954 Registered office: Mortimer House, 37-41 Mortimer Street, London W1T 3JH, UK



Journal of Macromolecular Science, Part A

Publication details, including instructions for authors and subscription information: http://www.informaworld.com/smpp/title~content=t713597274

Copolymerization Behavior of Some Acidic and Basic Monomers M. Atreyi^a; N. Patnaik^a

^a Department of Chemistry, University of Delhi, Delhi-7, India

To cite this Article Atreyi, M. and Patnaik, N.(1973) 'Copolymerization Behavior of Some Acidic and Basic Monomers', Journal of Macromolecular Science, Part A, 7: 2, 523 — 529 To link to this Article: DOI: 10.1080/00222337308061153 URL: http://dx.doi.org/10.1080/00222337308061153

PLEASE SCROLL DOWN FOR ARTICLE

Full terms and conditions of use: http://www.informaworld.com/terms-and-conditions-of-access.pdf

This article may be used for research, teaching and private study purposes. Any substantial or systematic reproduction, re-distribution, re-selling, loan or sub-licensing, systematic supply or distribution in any form to anyone is expressly forbidden.

The publisher does not give any warranty express or implied or make any representation that the contents will be complete or accurate or up to date. The accuracy of any instructions, formulae and drug doses should be independently verified with primary sources. The publisher shall not be liable for any loss, actions, claims, proceedings, demand or costs or damages whatsoever or howsoever caused arising directly or indirectly in connection with or arising out of the use of this material.

J. MACROMOL. SCI.-CHEM., A7(2), pp. 523-529 (1973)

Copolymerization Behavior of Some Acidic and Basic Monomers

M. ATREYI and N. PATNAIK

Department of Chemistry University of Delhi Delhi-7, India

ABSTRACT

Copolymerization reactivity ratios of the systems 4-vinylpyridine (VP)-methacrylic acid (MA), dimethylamino methacrylate (DMAM)-MA, and VP-DMAM were obtained using the Fineman-Ross procedure. The experimental values were found to differ considerably from the values calculated from the Q-e scheme. r_1 and r_2 values calculated using seven different models for the VP-MA system have been compared with the experimental values.

The formulation of a generalized theory to predict the reactivity ratios in free radical copolymerization has attracted the attention of a large number of workers [1-9]. Although a limited amount of success has been achieved in predicting the reactivity ratios in systems containing apolar monomers, agreement with experimental values in systems involving polar monomers is an exception rather than the rule. The present study consists in the determination of reactivity ratios when the acidic monomer, methacrylic acid, was copolymerized with the basic monomers, 4-vinylpyridine and dimethylamino methacrylate. The values so obtained have been compared with values predicted from various theoretical formulations made so far.

Copyright \overline{z} 1973 by Marcel Dekker. Inc. All Rights Reserved. Neither this work nor any part may be reproduced or transmitted in any form or by any means, electronic or mechanical, including photocopying, microfilming, and recording, or by any information storage and retrieval system, without permission in writing from the publisher.

MATERIALS AND METHODS

4-Vinylpyridine (VP), methacrylic acid (MA), and dimethylamino methacrylate (DMAM) were obtained from Rohm and Haas Co. The monomers were freshly distilled before use, under reduced pressure, to remove inhibitors. 2,2'-Azobisisobutyronitrile (AIBN) was used as initiator for the polymerization. The AIBN used was twice recrystallized from methanol.

The copolymerizations were carried out at 70°C under a nitrogen atmosphere in well-stoppered bottles. To obtain meaningful reactivity ratios, polymerizations were not allowed to proceed beyond 10%. This was achieved by controlling the initiator concentration as well as the time of reaction. At the end of the required time the bottles were withdrawn from the thermostat and the polymer precipitated in a suitable solvent. Table 1 summarizes the procedure adopted for the various systems.

Comonomers	Initiator (mole %)	Precipitating conditions		
4VP-MA	0.8	Acetone at 0°C		
MA-DMAM	0.1	Acetone at -50°C		
4VP-DMAM	0.5	Water at room temperature		

TABLE 1. Conditions of Polymerization

All the copolymers were purified by redissolving in methanol, precipitating in acetone/water twice, and were finally dissolved in water and lyophilized. The composition of the copolymer MA-DMAM was determined by the estimation of nitrogen by using the semimicro Kjeldahl method. In case of polymers containing VP, the pyridine content was estimated spectrophotometrically by measuring the absorption of the solution at 262 nm in $H_2 SO_4$. The E_{max} at this wavelength of the VP residue, required for this calculation, was obtained by measuring the E_{max} for polyvinylpyridine in the same solvent and at the same wavelength. Poly-VP was prepared by polymerization of the monomer at 70°C with AIBN as initiator. The composition data is the average of five determinations carried out on each of the samples.

RESULTS AND DISCUSSION

As the conversions for the various combinations were kept very low (10%), the reactivity ratios of the copolymerization were evaluated using the method of Fineman and Ross [10]. According to this formulation,

$$\frac{F}{f}(f-1) = r_1 \frac{F^2}{f} - r_2$$

where f is the mole ratio of the monomers in the copolymer, F is the mole ratio of the monomers in the feed, and r_1 and r_2 are the reactivity ratios. Figures 1, 2, and 3 give the plots of the monomer feed composition vs the copolymer composition (both in mole fraction), and Figs. 4, 5, and 6 give the corresponding Fineman-Ross plots for

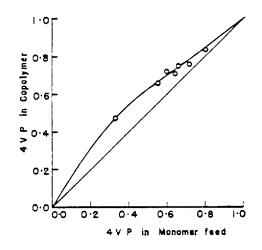


FIG. 1. Feed composition vs copolymer composition in the system VP-MA.

the three systems under study: VP-MA, DMAM-MA, and VP-DMAM. It can be seen that, among the systems under investigation, only in the DMAM-MA system is an azeotropic copolymer possible. On the other hand it is interesting to note that the polymer composition and the monomer feed are almost alike in the VP-DMAM system, while in the

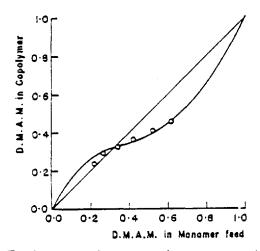


FIG. 2. Feed composition vs copolymer composition in the system DMAM-MA.

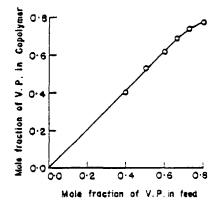


FIG. 3. Feed composition vs copolymer composition in the system VP-DMAM.

VP-MA system the polymer has the basic monomer in the higher proportion. The reactivity ratios obtained from plots are shown in Table 2. Table 2 also shows the reactivity ratios obtained using Q-e data from the compilation of Young [11].

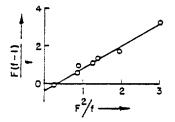


FIG. 4. Fineman-Ross plot for the system VP-MA.

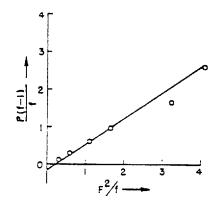


FIG. 5. Fineman-Ross plot for the system DMAM-MA.

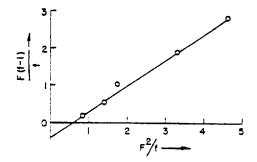


FIG. 6. Fineman-Ross plot for the system VP-DMAM.

Monomer 1	Monomer 2	$r_1(calc)$	$r_2(calc)$	$r_1(obs)$	$r_2(obs)$
VP	MA	0.2955	1.642	1.2	0.4
VP	DMAM	1.054	0.6049	0.7	0.375
DMAM	MA	0.3162	3,043	0.2	0.7

TABLE 2. Experimental and Calculated Values of Reactivity Ratios

The calculated values differ considerably from the experimental values, and in some cases even an order difference is observed. Such a large difference cannot arise only because of "inaccuracies" in the Fineman-Ross plots [12], but must involve inadequacies of the Q-e scheme proposed for the calculation of these reactivity ratios in systems involving the acidic and basic comonomers. Table 3 summarizes the results of calculations made using a variety of mathematical models proposed for the VP-MA system, the only system in the present study for which all the requisite parameters are available.

TABLE 3. r_1, r_2 Values Calculated from Various Models for the System VP-MA

Model	r_1	r_2	
Q-e scheme [11]	0,2955	1.642	
Ham's generalized treatment [13].	2.0	3.74	
Charge transfer [7]	0.270	2.51	
Electronegativity [6]	0.9955	1.005	
Wall's Q-e-e* [15]	0.487	0.295	
CTE model [14]	0.295	2,89	
ENE model [14]	2.115	5,207	
Experimental	1.2	0.4	

It can be seen that not even one of the models gives a satisfactory or near satisfactory agreement between the calculated values for r_1 and r_2 and the experimental values. Perhaps this arises out of the fact that the present copolymerization scheme needs modification when applied

to systems of the kind under study, where the possibility of existence of other steps, such as salt formation, may have to be considered.

REFERENCES

- [1] T. Alfrey, Jr., and C. C. Price, <u>J. Polvm. Sci.</u>, <u>2</u>, 101 (1947).
- [2] K. Hayashi, T. Yonezawa, C. Nagata, S. Okamura, and K. Fukui, J. Polym. Sci., 20, 537 (1956).
- [3] G. S. Levenson, J. Polym. Sci., 2, 101 (1947).
- [4] T. Fueno, T. Tsuruta, and J. Furukawa, J. Polym. Sci., 40, 487 (1959).
- [5] H. Lüssi, <u>Makromol. Chem.</u>, <u>103</u>, 47 (1967).
- [6] J. R. Noyland, J. Polym. Sci., Part A-1, 8, 855 (1970).
- [7] J. R. Noyland, J. Polym. Sci., Part A-1, 8, 901 (1970).
- [8] F. R. Mayo and F. M. Lewis, J. Amer. Chem. Soc., 66, 1594 (1944).
- [9] F. T. Wall, J. Amer. Chem. Soc., 63, 1862 (1941).
- [10] M. Fineman and S. D. Ross, <u>J. Polym. Sci.</u>, <u>5</u>, 269 (1950).
- [11] L. J. Young, in <u>Copolymerization</u> (G. Ham, ed.), Wiley (Interscience) New York, 1964, p. 845.
- [12] P. W. Tidwell and G. A. Mortimer, <u>Rev. Macromol. Chem.</u>, <u>5(</u>2), (1970).
- [13] G. E. Ham, ed., <u>Copolymerization</u>, Wiley (Interscience), New York, 1964, p. 1.
- [14] J. R. Noyland, J. Polym. Sci., Part A-1, 8, 1863 (1970).
- [15] L. A. Wall, J. Polym. Sci., 2, 542 (1947).

Accepted by editor June 19, 1972 Received for publication June 22, 1972